

FOUNDER

''ज्ञान, विज्ञान आणि सुसंस्कार यांसाठी शिक्षण प्रसार''

- शिक्षणमहर्षी डॉ. बापूजी साळ्ंखे

Shri Swami Vivekanand Shikshan Sanstha, Kolhapur's

Dattajirao Kadam Arts, Science and Commerce College, Ichalkaranji.

Tal. Hatkanangale, Dist. Kolhapur - 416 115, Phone: (0230) 2420412

Estd.: June 1962 (Permanently Affiliated to Shivaji University, Kolhapur - No. Affi./T-2/5049 dt. 10-7-1999) Jr. Code No. J-23.06.001

ज्यु. कॉलेज- शासन आदेश क्रमांक - एचएससी/०७/विस, एकवीस, दि. ६-५-१९७६ Jr. Code No. J-• E-mail : dkasccollege@gmail.com • Website : www.dkasc.ac.in

Hon. Shikshanmaharshi Hon, Chandrakant Patil (M. L. A.) Dr. Bapuji Salunkhe Ex-Revenue Minister, Maharashtra State

EXECUTIVE PRESIDENT Prin. Abhaykumar Salunkhe

SECRETARY Prin. Mrs. Shubhangi Gawade M. Sc. B. Ed.

I/C PRINCIPAL Dr. V. S. Dhekale M. Com., M. Phil., Ph. D., M. B. A.

NAAC - "A" GRADE

Out No. DKASC /

Date:

Criteria-I: Curricular Aspects

Key Indicator 1.4 Feedback System

Feedback Analysis 2019-20

Effectiveness of Teaching Learning Process, administration, library, Sports facilities, etc. was evaluated using feedback obtained from different stakeholders. Online structured feedback is collected from Students, Alumni and Teachers through college website. The feedback is based on five point scale. After analyzing the feedback, necessary actions are taken. It serves as an important source of information for development and enhancement of the institution.

About curriculum

The curriculum is well structured and systematic; 82% students are agreeing with the same and alumni and teachers too responded similarly. The outcome of curriculum is well defined, majority students and alumni responded positively. More than 80% students, alumni and teachers are satisfied that the contents given in the curriculum emphasizes students to think diversely. Enough teaching materials and teaching aids to teach curriculum are available has opined by82% students and more than 90% alumni and teachers are satisfied with that. More than 80% students and alumni are satisfied with the fact that adequate knowledge was gained during course of study.

More than 80% students, alumni and teachers are satisfied that the designed curriculum helps to obtain employment and creates an interest to pursue post- graduation/Research. The teachers are advised to cater professional knowledge in curriculum so that it will be helpful in job seeking process.

About library

The prescribed books and periodicals are available in the library in sufficient numbers; 85% students, alumni and teachers agree with the same. The Librarian is advised to make available the books as per the requirement. 92% stakeholders are satisfied with the work of book cataloguing and issuing procedure in the library. More than 90% students, alumni and teachers are satisfied with the furnished reading room.

About Teachers

Teachers were sincere, punctual and well prepared in delivering lectures and conducting practical; 91% students and alumni are agreeing with the same. More than 77% students and alumni reported that modern teaching aids such as You Tube videos (NPTEL lectures etc.), Google Classroom, PowerPoint Presentations, etc. were used by the teachers. All the teachers are advised to cope up with ICT technology.

90% teachers have periodically assessed students by conducting various modes of assessments. In case of lacunas in assessment the HODs are informed accordingly. More than 86% students and alumni agreed that teacher's attitude towards the students was friendly, helpful and motivating; assists to participate in co- curricular and extracurricular activities.

About College Administration

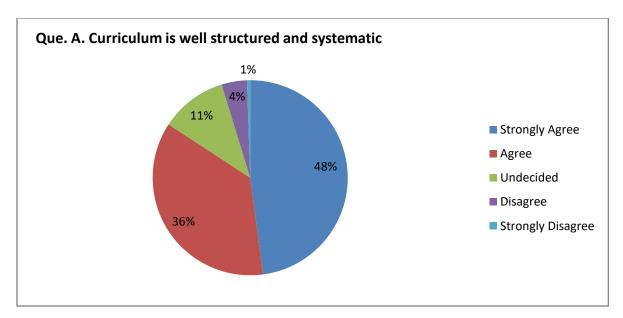
Majority students and alumni responded positively regarding the work of NCC, NSS, Examination, Career Guidance, Competitive Examination and Placement Cells. More than 75% students and Alumni are satisfied with work of office staff. 74% students and 94% alumni are satisfied with MoU and external linkages conceded by the college.

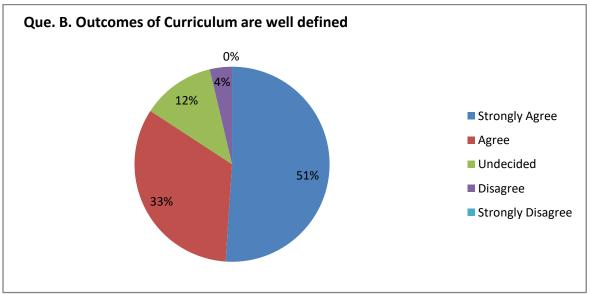
According to 82% students and alumni, well-furnished spacious laboratories and classrooms are available with good internet facility. More than 90% students and alumni are satisfied with the financial support by the college for co-curricular and extra-curricular activities. More than 85% students and alumni are satisfied with cleanliness in the classrooms, laboratories, toilets/washrooms. 85% students and alumni opined that well Common Room facility and drinking water facility. About 85% students and alumni are satisfied with the sport facilities. Nearly, 95% students and alumni are satisfied with the amenities provided for the differently abled students.

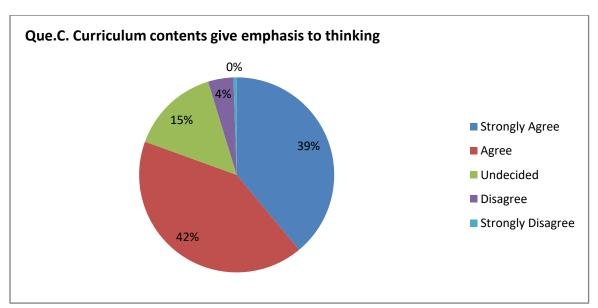
Sr. No.	Stakeholders	Page No.	Details
1	Students	1-10	View
2	Teachers	11-16	View
3	Alumni	17-20	View

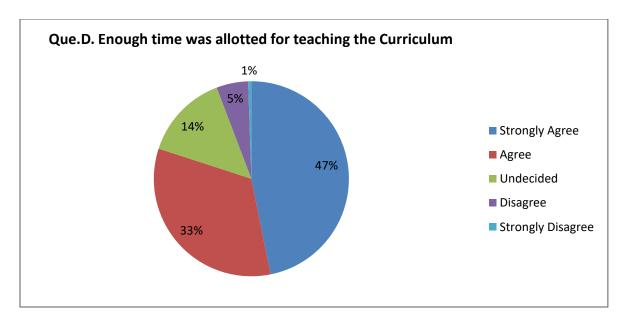
STUDENTS FEEDBACK ANALYSIS 2019-20

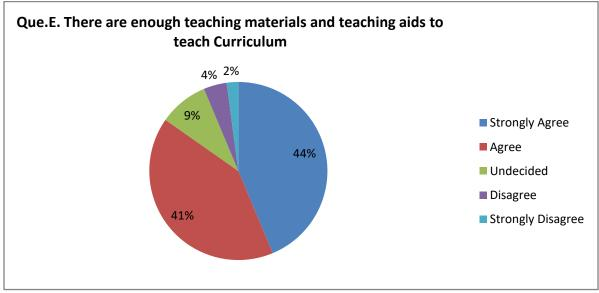
	Q.A	Q.B	Q.C	Q.D	Q.E	Q.F	Q.G	Q.H	Q.I	Q.J	Q.K	Q.L
Strongly Agree	91	97	74	89	83	81	83	91	99	94	83	90
Agree	69	63	79	63	78	77	66	66	60	63	67	52
Undecided	21	23	28	27	17	25	27	26	19	20	23	31
Disagree	8	7	8	10	8	6	11	6	10	11	13	12
Strongly Disagree	1	0	1	1	4	1	3	1	2	2	4	5

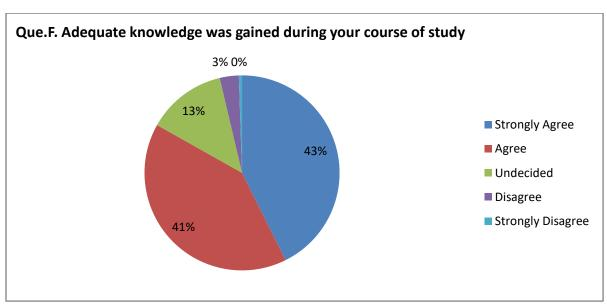


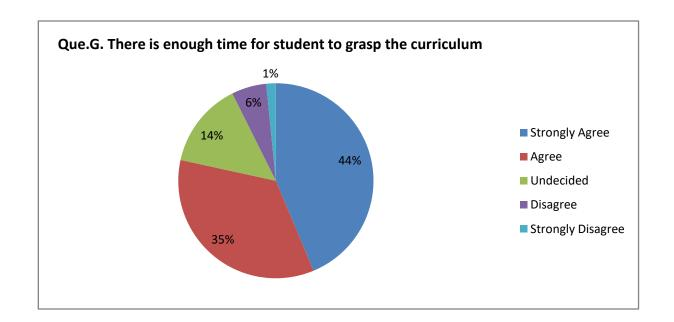


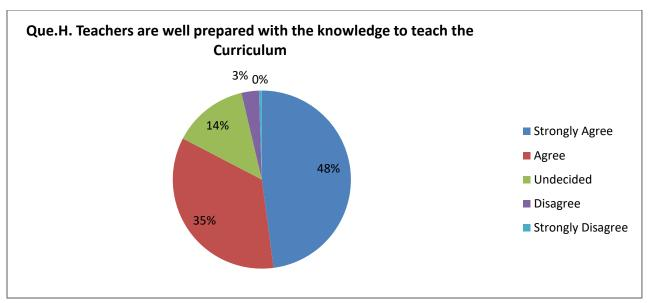


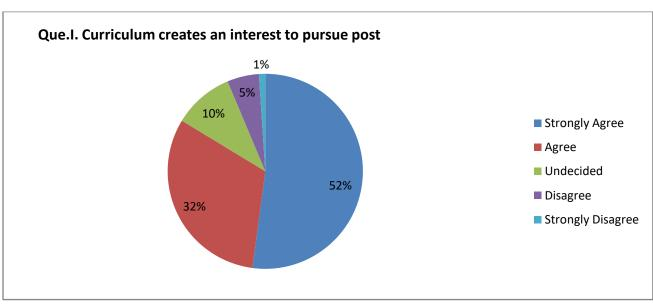


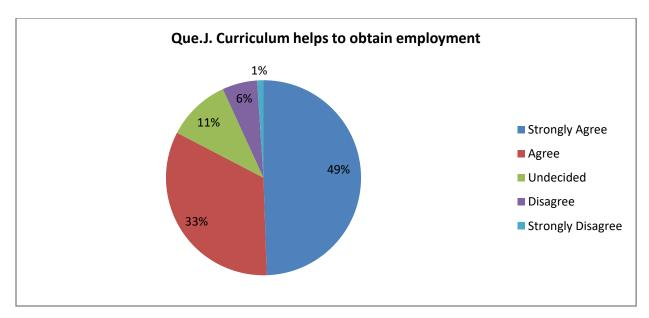


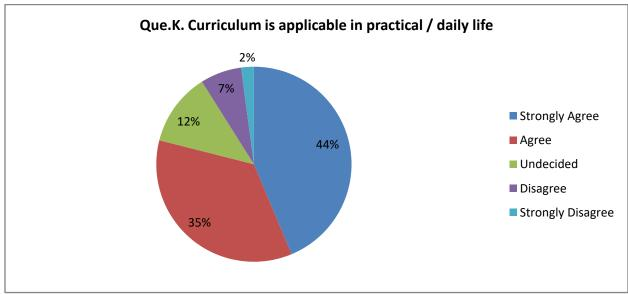


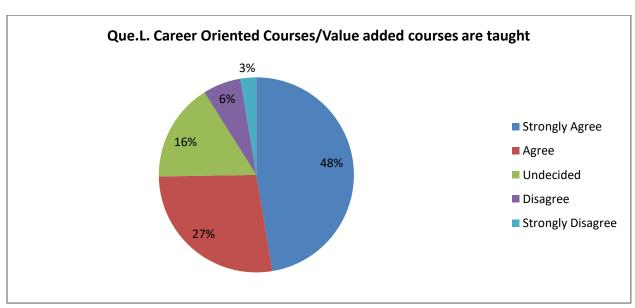






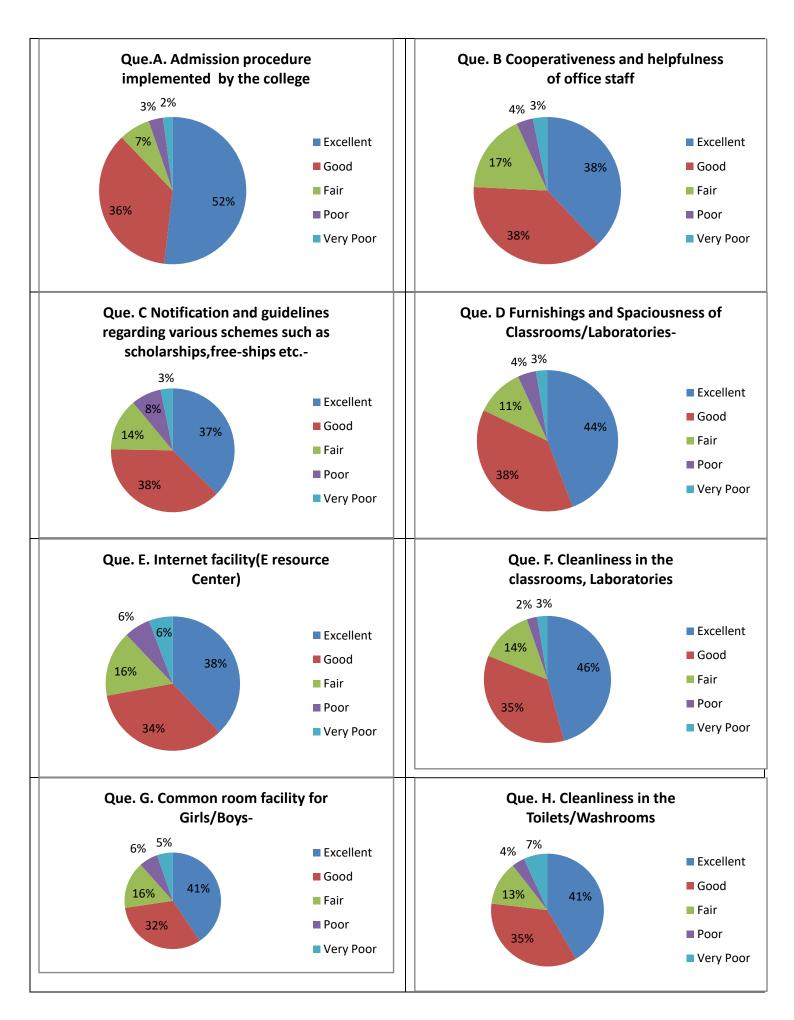


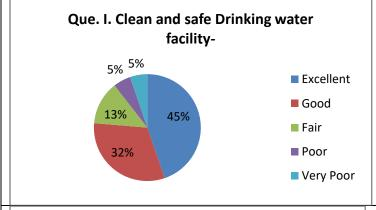


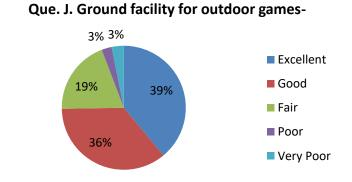


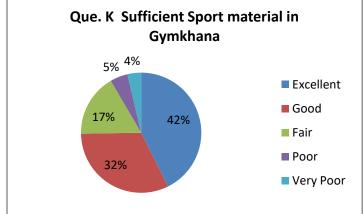
	Q.A	Q.B	Q.C	Q.D	Q.E	Q.F	Q.G	Q.H	Q.I	Q.J	Q.K	Q.L	Q.M	Q.N.
Excellent	98	72	71	84	72	87	77	79	85	74	81	72	87	79
Good	68	72	72	72	65	67	61	67	60	68	61	75	58	71
Fair	13	33	26	21	30	26	30	24	25	37	32	31	29	26
Poor	6	7	15	8	12	5	12	7	10	5	9	6	8	5
Very Poor	4	6	6	5	11	5	10	13	10	6	7	6	8	9

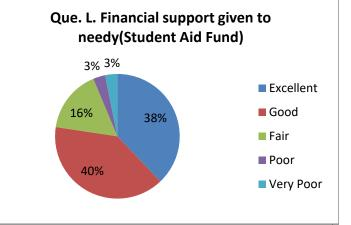
	Q.0	Q.P	Q.Q	Q.R	Q.S	Q.T	Q.U	Q.V	Q.W	Q.X	Q.Y	Q.Z	Q.AA	Q. AB
Excellent	98	75	91	91	80	82	74	82	74	94	81	89	78	106
Good	60	79	59	59	79	61	78	61	83	60	65	65	74	48
Fair	18	26	24	24	21	22	28	32	26	26	23	28	31	25
Poor	8	5	6	6	5	2	4	9	1	5	14	4	2	5
Very Poor	5	5	9	9	5	2	6	6	6	5	7	5	5	6

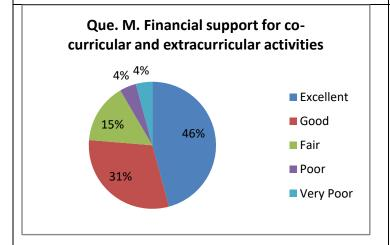


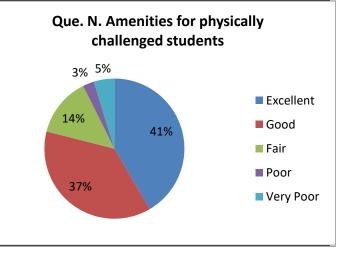


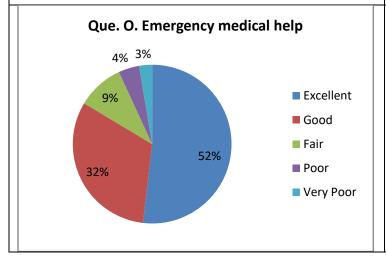


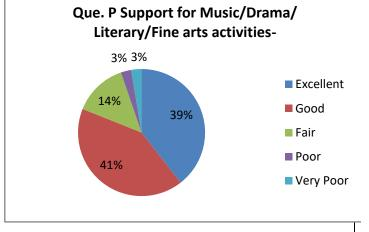


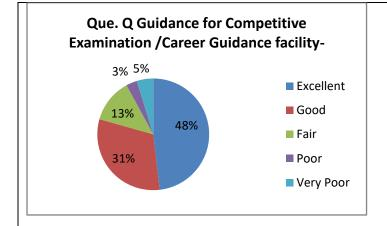


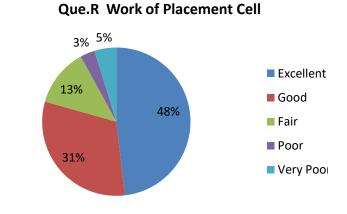


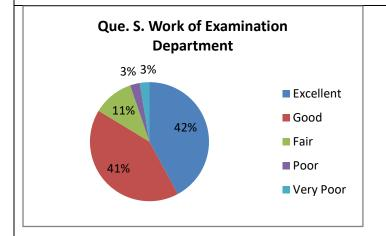


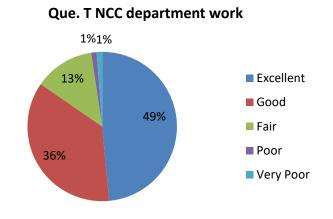


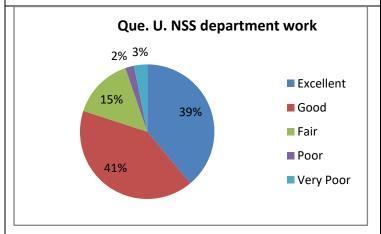


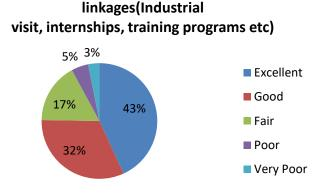




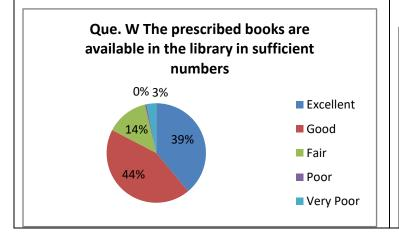


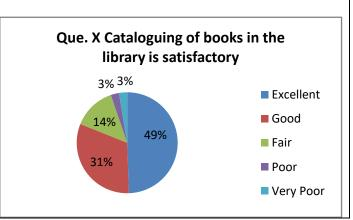


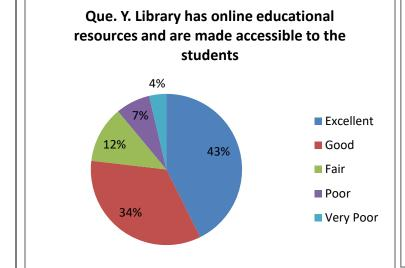


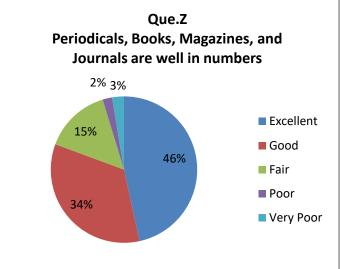


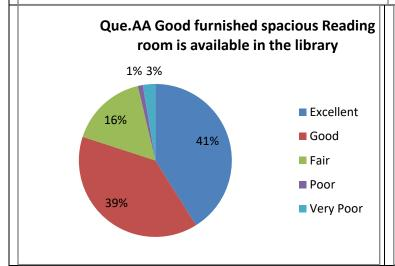
Que. V MoU and External

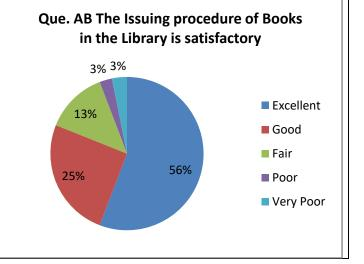






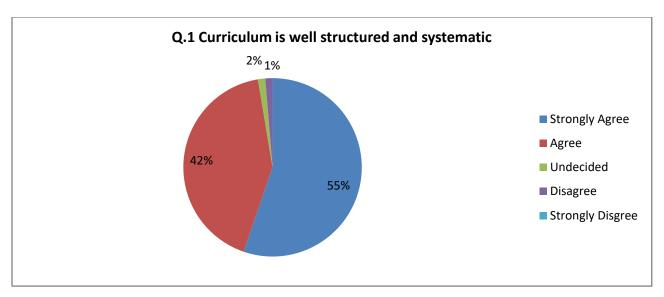


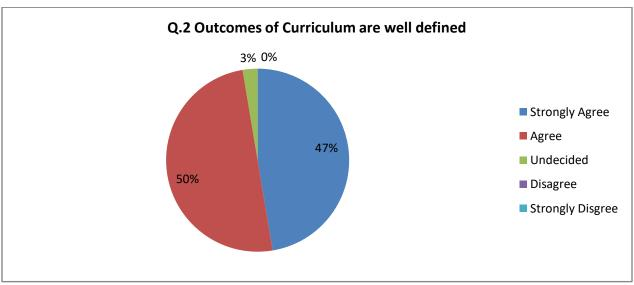


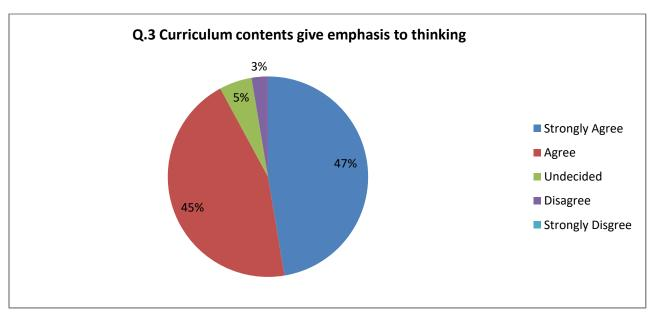


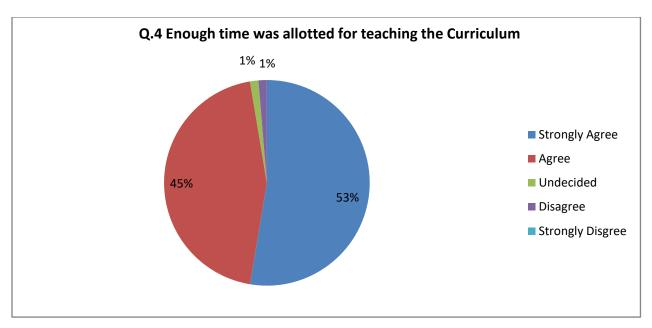
TEACHERS FEEDBACK 2019-20

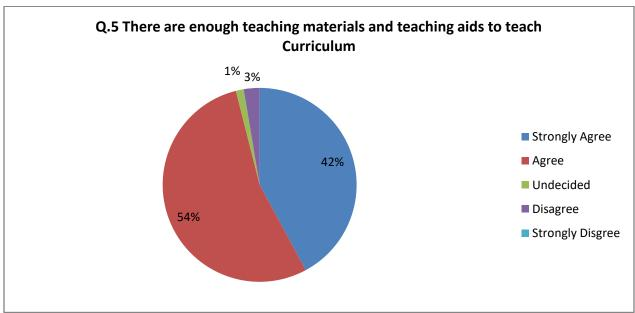
	Q.1	Q.2	Q.3	Q.4	Q.5	Q.6	Q.7	Q.8	Q.9	Q.10	Q.11	Q.12	Q.13	Q.14	Q.15
Strongly Agree	42	36	36	40	32	34	32	25	37	32	38	38	26	32	33
Agree	32	38	34	34	41	35	40	46	36	43	36	35	39	41	38
Undecided	1	2	4	1	1	5	3	2	2		1	3	10	3	3
Disagree	1	0	2	1	2	2		3		1	1				1
Strongly Disagree							1		1				1		1

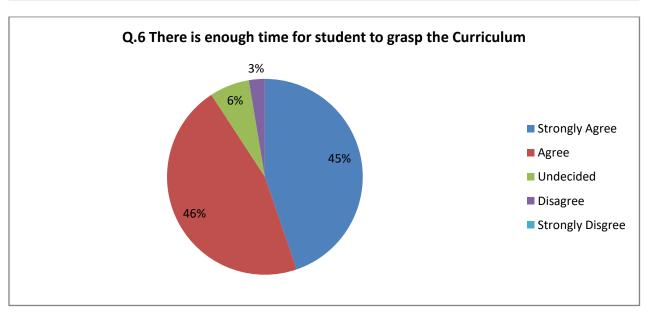


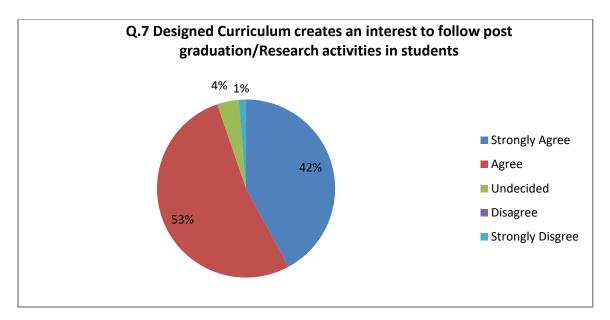


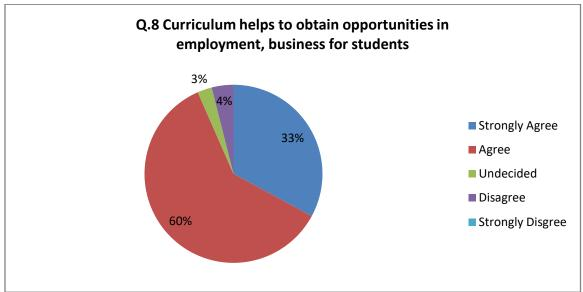


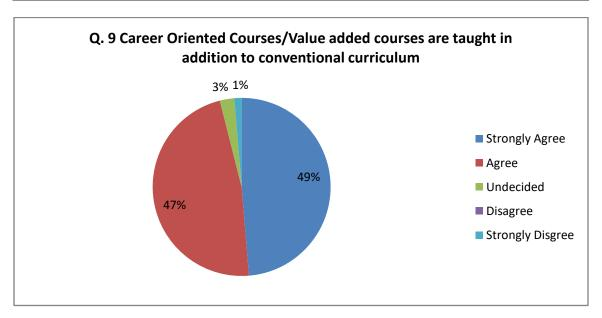


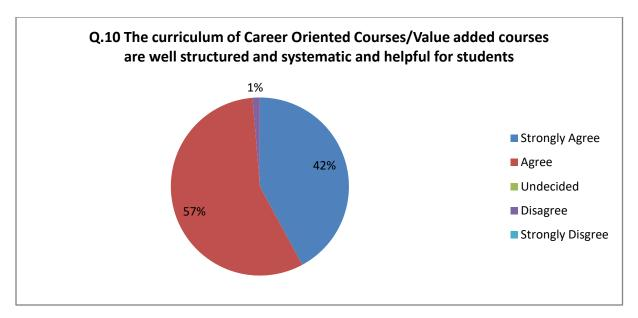


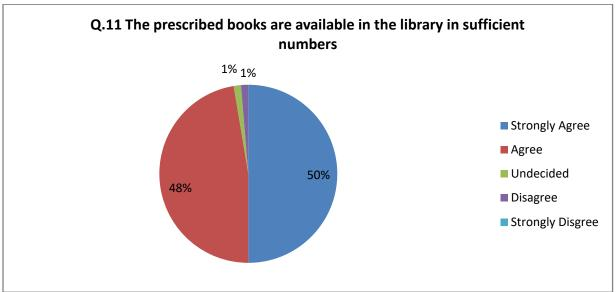


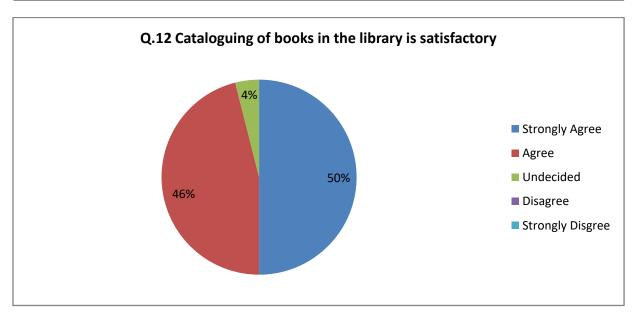


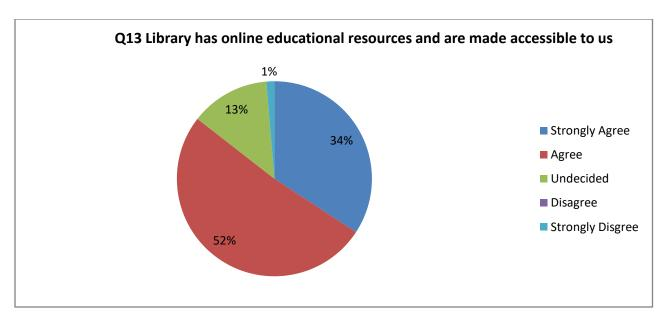


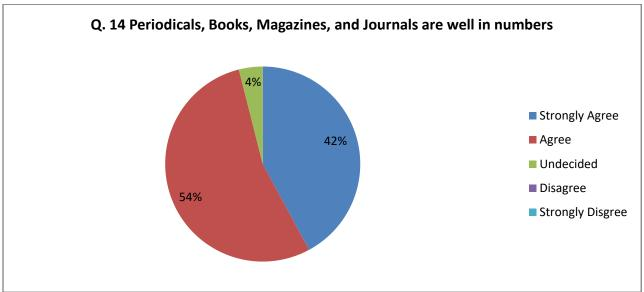


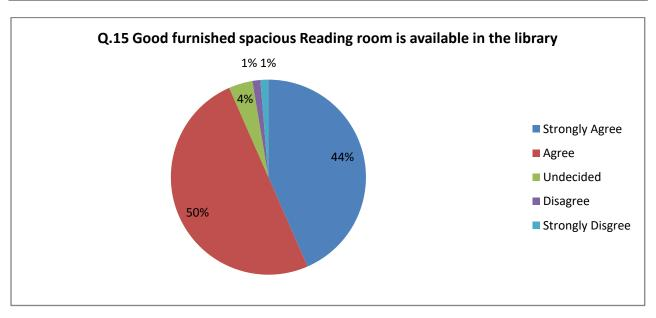












ALUMNI FEEDBACK ANALYSIS 2019-20

	Q.1	Q.2	Q.3	Q.4	Q.5	Q.6	Q.7	Q.8	Q.9
Excellent	10	9	17	10	15	15	18	10	15
Very Good	36	30	30	18	31	27	24	30	31
Good	7	11	6	8	4	6	7	10	7
Average		2		5	1	3	3	3	
Poor		1		12	2	2	1		

